Geometry - Symmetry

1) Select the shape that IS symmetric:

a.



b.



C.



d.



2) Select the shape that IS symmetric:

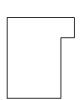
a.



b.



C.



d.



3) Select the shape that IS symmetric:

a.



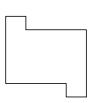
b.



C.



d.



4) Select the shape that IS NOT symmetrical:

a.



b.



C.



d.

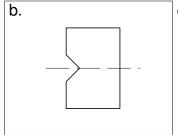


Geometry - Symmetry

1) Select the shape that IS symmetric:

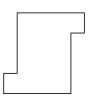
a.





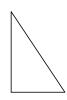


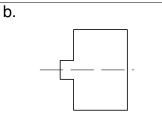
d.



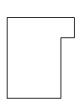
2) Select the shape that IS symmetric:

a.

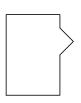




C.



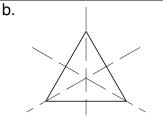
d.



3) Select the shape that IS symmetric:

a.

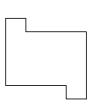




C.



d.



4) Select the shape that IS NOT symmetrical:

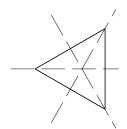
a.



b.



C.



d.

